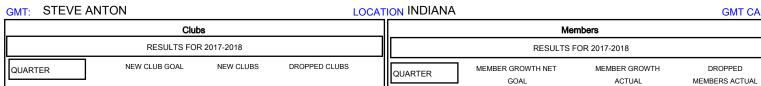


MONTHLY MEMBERSHIP PROGRESS REPORT

District 25 D

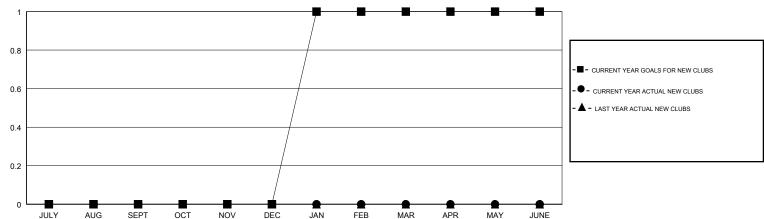
Results as of: 12/31/2017


(including transfers)

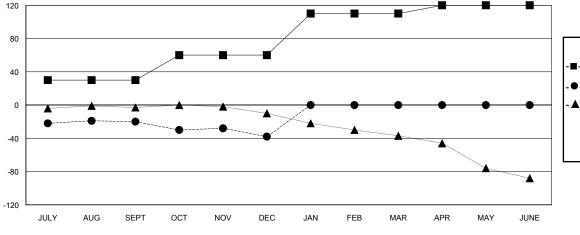


RESULTS FOR 2017-2018					RESULTS FOR 2017-2018		
JULY/AUG/SEPT	0	0	0	JULY/AUG/SEPT	30	24	
OCT/NOV/DEC	0	0	1	OCT/NOV/DEC	30	17	
JAN/FEB/MAR	1	0	0	JAN/FEB/MAR	50	0	
APR/MAY/JUNE	0	0	0	APR/MAY/JUNE	10	0	
JAN/FEB/MAR	1 0	0		JAN/FEB/MAR	50	_	

GOALS AND ACTUAL NEW CLUBS CUMULATIVE







- ■ - MEMBER GROWTH NET GOAL	
- ● - MEMBER GROWTH ACTUAL	
- ▲ - LAST YEAR MEMBERSHIP ACTUAL	

DROPPED CLUBS: 1	
DROPPED MEMBERS	
DECEASED	17
CLUB CANCELLED	0
OTHER	57
TOTAL	74

17 CLUBS OF 45 ADDED 1 OR MORE	GENDER DISTRIBUTION		
NEW MEMBERS	MALE	979 (78.13%)	
	FEMALE	274 (21.87%)	
	Women Percentage Fiscal Year Goal: 10%		

CLICK HERE FOR CUMULATIVE MEMBERSHIP DATA

TOTAL FAMILY UNIT MEMBERS 196 99 FAMILY MEMBERS PAYING HALF DUES